



GENERAL 2020/21

MAG-DRIVE ROTARY VANE PUMPS

SEAL-LESS MAG DRIVE VANE PUMPS

In seal-less magnetic drive vane pumps, the external magnet is directly connected to the motor shaft and it transmits the torque to the internal magnet. The magnetic field created produces a rotation without physical contact between the parts and the rotor spins. The vanes inside the rotor slide in and out of their seat and they move the fluid. The rear casing is placed between the two magnet joints and it hermetically closes the hydraulic part from the motor.

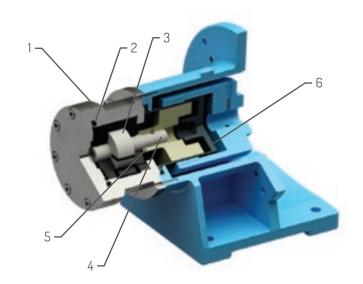
GemmeCotti can supply two different models of volumetric pumps:

HPP/HPF

- Thermoplastic pumps made in PP or PVDF.
- Capacity up to 1000 l/h.
- Pressure up to 5 bar.

HTP

- Metallic pumps made in stainless steel AISI316.
- Capacity up to 2100 l/h.
- Pressure up to: 13 bar.
- Dry self-priming.



MATERIALS IN CONTACT WITH THE LIQUID											
PART NUMBER - DESCRIPTION	VANE	PUMPS									
PART NUMBER - DESCRIPTION	HPP/HPF	НТР									
1 – PUMP BODY+ COVER	PP OR PVDF	AISI 316									
2- 0-RING	EPDM OR VITON	EPDM OR VITON									
3- FLANGES STATOR VANES + PINS	PVDF + GRAPHITE	GRAPHITE									
4- ROTOR SHAFT	PVDF	AISI 316									
5- INTERNAL MAGNET	PP OR PVDF + NdFeB	AISI 316 + SmCo									
6- REAR CASING	PP OR PVDF	AISI 316									



HPP/HPF

THERMOPLASTIC MAG-DRIVE ROTARY VANE PUMPS



SYSTEM PRESSURE

8 bar.

STANDARD

- High torque magnetic coupling.
- Direct starting motor.

OPTIONAL

- Flanges available.
- Dry-running protection.
- Baseplate.

MAIN FEATURES

Mag drive rotary vane pumps series HPP-HPF are made of thermoplastic materials (PP/PVDF) and are suitable for corrosive liquids, alkalis, toxic, noxious and carcinogenic fluids.

Thanks to the innovative mag drive system, pumps model HPP-HPF reduce the risks of leakage and the maintenance costs. HPP-HPF pumps are useful for low flow and high head applications such as Pilot Plants and Sampling.

MATERIALS AVAILABLE

- PP. PVDF.
- Materials in contact with the liquid: casing, end cover, internal magnet and rear casing: PP/PVDF;

o-ring: EPDM (standard for PP pumps); VITON (standard for PVDF pumps).

- Graphite Stator.
- Rotor shaft: PVDF.

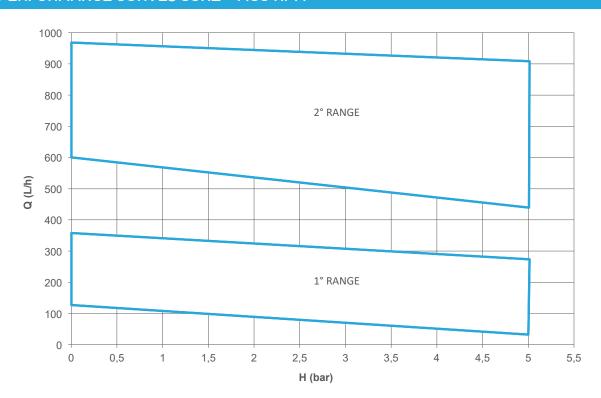
PERFORMANCES

Max flow 1000 I/h. Max pressure 5 bar.

TEMPERATURE

PP: max 70°C - PVDF: max 90°C.

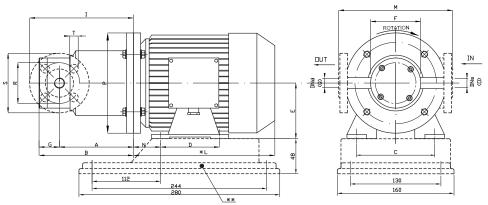
PERFORMANCE CURVES 50HZ - 1450 RPM



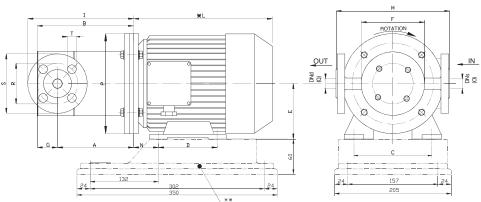
HPP/HPF TECHNICAL DATA

PUMP	PUMP MATERIAL	10	1AX	нм	IAX	SUCTION	DISCHARGE	PUMP WEIGHT (KG)		SUITABLE MOTOR	MOTOR FLANGE	
SIZE	MATERIAL	50HZ (I/h)	60HZ (usgpm)	50HZ (bar)	60HZ (PSI)	CONNECTION	CONNECTION	PP	PVDF	P0WER (KW) - 1450 rpm	AND FRAME	
HPP/HPF 100 1'R	PP- PVDF	120	0.66	5	72	3/8" FEMALE	3/8" FEMALE	2.9	3.2	0,37	71 - B3/B5	
HPP/HPF 200 1'R	PP- PVDF	200	1.1	5	72	3/8" FEMALE	3/8" FEMALE	2.9	3.2	0,37	71 - B3/B5	
HPP/HPF 300 1'R	PP- PVDF	290	1.5	5	72	3/8" FEMALE	3/8" FEMALE	2.9	3.2	0,37	71 - B3/B5	
HPP/HPF 400 1'R	PP- PVDF	360	1.85	5	72	3/8" FEMALE	3/8" FEMALE	2.9	3.2	0,37	71 - B3/B5	
HPP/HPF 600 2'R	PP- PVDF	600	2.5	5	72	1/2" FEMALE	1/2" FEMALE	7	7.5	1,5	90 - B3/B5	
HPP/HPF 800 2'R	PP- PVDF	800	3	5	72	1/2" FEMALE	1/2" FEMALE	7	7.5	1,5	90 - B3/B5	
HPP/HPF 1000 2'R	PP- PVDF	990	3.5	5	72	1/2" FEMALE	1/2" FEMALE	7	7.5	1,5	90 - B3/B5	

HPP-HPF 1° RANGE DIMENSIONS



HPP-HPF 2° RANGE DIMENSIONS



PUMP TYPE	FLANGES DIMENSIONS - mm - DN 15 PN 16									
	R	S	T	DNs	DNd					
HPP-HPF 1° RANGE	65	95	14	15	15					

PUMP	FLANGES DIMENSIONS - mm - DN 20 PN 16									
TYPE	R	S	Т	DNs	DNd					
HPP-HPF 2° RANGE	75	105	14	20	20					

PUMP TYPE	MOTOR FLANGE	KW						DIMENSIONS - mm -								
	B3 - B5	ΙΛW	Α	В	С	D	E	F	G	1	*L	М	N	0	Р	Q
HPP-HPF 1° RANGE	71-4B	0,37	128	164	112	90	71	90	36	175	215	182	45	3/8"G.	160	3/8"G.
HPP-HPF 2° RANGE	90-S2	1,5	169	213	140	100	90	127	44	222	255	218	56	1/2"G.	200	1/2"G.

 $[\]ensuremath{^{\star}}$ Different according to the manufacturer.

^{**} OPTIONAL UPON REQUEST: Baseplate - Flanges.



GEMMECOTTI SRL

Via A. Volta 85/A 20816 Ceriano Laghetto MB ITALY **EUROPEAN UNION**

> Ph: +39 02.96460406 Fax: +39 02.96469114

info@gemmecotti.com www.gemmecotti.com







